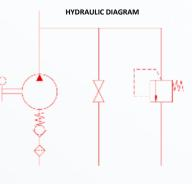
## Hydraulic Hand Pump - Single Acting

## PM 6-12-25-45 byB-s

With release hand knob

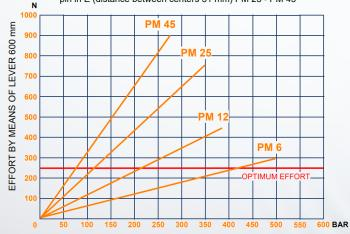
With pressure relief valve

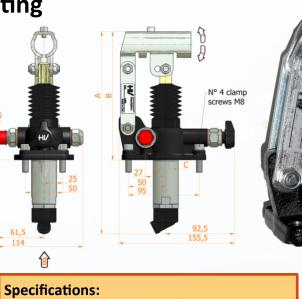
Double acting hand pump for single acting cylinder For fixing to tank



EFFORT DIAGRAM

pin in D (distance between centers 40 mm) PM 6 - PM 12 pin in E (distance between centers 51 mm) PM 25 - PM 45





• Cast iron body

3/8 G

- Piston treated with Niploy
- White zinc plated support lever
- Lever connection Ø 27
- White zinc plated external parts
- Oil tank mounting kit included
- Pressure relief valve standard setting: 100 Bar

DISPLACEMENT cm <sup>3</sup>	A mm	B mm	C mm	MAX PRESSURE Bar	WEIGHT kg
6	253	166	34	500	2,900
12	253	166	34	380	2,900
25	273	172	34	350	2,950
45	283	172	40	280	3,000

PRESSURE



TAON Hydraulic Components ApS are specialists in hydraulic solutions, components and tool.

TAON Hydraulic Components ApS • +45 24 48 84 80 • info@taon.dk • www.taon.dk

© TAON Hydraulic will always help you find the best solution.

600 mm

## Hydraulic Oil Tank - Steel For Handpumps

Painted steel oil tank for hand pumps Suction pipe included Breather cap 1/4 G Release cap 1/4 G Standard colour black

TAON





MODEL	CAPACITY	DIMENSIONS	SUCTION PIPE	WEIGHT
	L	mm	mm	kg
S1 ac	1	100x150x120	Ø10x85	2,2
S2 ac	2	100x150x185	Ø10x114	3,0
S3 ac	3	100x150x255	Ø10x180	3,7
S5 ac	5	175x175x200	Ø10x156	5,3
S7 ac	7	175x175x275	Ø10x215	6,6
S10 ac	10	175x175x380	Ø10x325	8,3

Α	В	С	D
mm	mm	mm	mm
100	150	120	120
100	150	185	120
100	150	255	120
175	175	200	195
175	175	275	195
175	175	380	195



TAON Hydraulic Components ApS are specialists in hydraulic solutions, components and tool.

n

TAON Hydraulic Components ApS • +45 24 48 84 80 • info@taon.dk • www.taon.dk

© TAON Hydraulic will always help you find the best solution.